

CREATING A CEQA PATH FOR INFILL DEVELOPMENT

Brian D. Boxer, AICP April 24, 2012




TOPICS


- A CEQA Path
- The Foundations: A Plan and Plan-Level EIR
- Streamlining Tools
- How to Make the Tools Work
- Keys to Success







STEP 1: THE FOUNDATION



THE FOUNDATION: A PLAN THAT ANTICIPATES IMPLEMENTATION

 Include standards for land use, design, and environmental protection

– Be granular

- Establish uniformly applied development policies or standards
- Adopt CEQA thresholds of significance




MAKING THE TOOLS WORK: THE PLAN

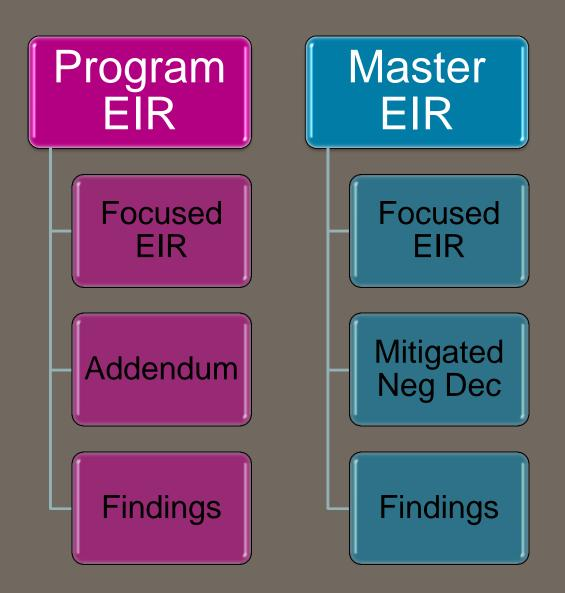
- Clearly establish policy goals in terms that the community can understand
- Allow conforming projects by right and limit the scope of subsequent discretion
- Articulate environmental thresholds that reflect land use aspirations
- Avoid creation of obstacles



STEP 2: THE FRAME



PLAN LEVEL EIR: OPTIONS



THE FRAME: PLAN-LEVEL EIR

• Program EIR

- Advantages: Flexible, No time limits

Disadvantages: No clear period of coverage;
 Requires Addenda rather than Tiered MNDs

Master EIR

- Advantages: 5 Year clearance; clear path to project MNDs
- Disadvantages: less legal track record; document is more complicated (?)




Making the Tools Work: The 1st Tier EIR

- Project Definition
 - Detailed
 - Flexible
- Evaluation
 - Anticipate and evaluate future actions
 - Be conservative
- Mitigation

- Establish clear performance standards

STEP 3: THE INTERIOR



STREAMLINING TOOLS: SECTION 15152: TIERING

- For projects consistent with land use plans – Type, density, intensity of use
- Requires no additional analysis where impacts were significant and mitigated.
- Need to be able to show how plan policies and/or plan EIR mitigation reduces effects.



STREAMLINING TOOLS: §15183: CONSISTENT WITH LU PLAN

 Can be used to exempt project from analysis of significant and unavoidable impacts disclosed in Plan EIR



STREAMLINING TOOLS: §15183.5: CONSISTENT WITH CAP/GHG REDUCTION PLAN

 Creates exemption from analysis of vehicular GHG for residential and mixed use projects, including Transit Priority Projects, consistent with SCS/APS.

MAKING THE TOOLS WORK: THE 2ND TIER CEQA DOCUMENT

- Be willing to use CEQA...aggressively
 - Under Program EIRs: Addenda for projects with no impacts "peculiar to the site."
 - Under Master EIRs: Tiered MNDs or Findings
- Maintain integrity of plan EIR
 Requires focus and investment
- Commit to development

 Lead agency must think like a developer
 Lead agency + applicant = consistency



SUMMARY



Land use policies Design standards

Environmental protection

Describe and reinforce aspirations

Avoid obstacles and "hooks"

Program EIR

Master EIR

Focused EIR Addendum Findings Focused EIR Tiered MND Findings

KEYS TO SUCCESS

- Detailed and honest planning
- Thorough analysis of the plan
- Vigilent implementation
- Partnership
- Commitment



