

# California's Changing Face


#### APA CA Diversity Summit 2011 Santa Barbara, CA







Source Eric Fischer Flicker page



# U.S. Demographic Shifts

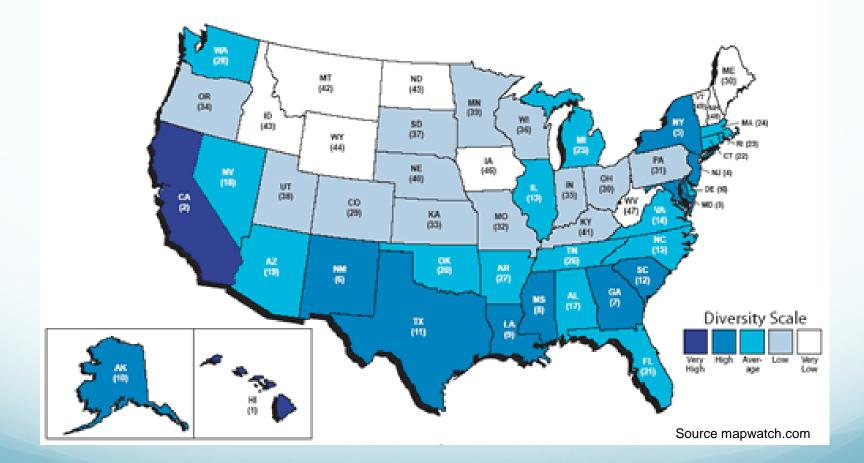
### 2011

Older, more Latino & Asian, single, independent

### By 2042

"Minorities"  $\rightarrow$  Majority Latinos  $\rightarrow$  largest "minority" group.

### California sets the trend...



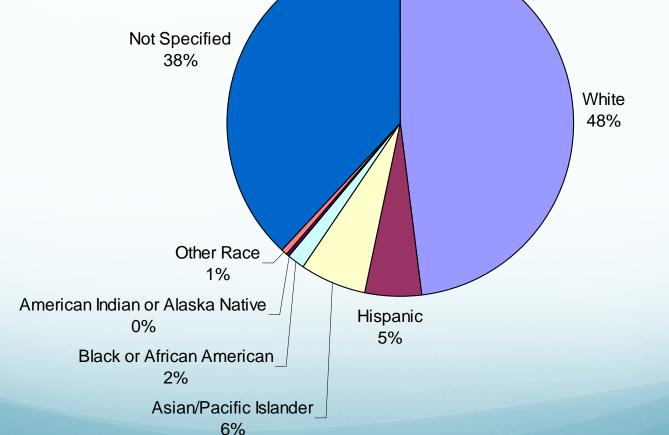
# California's Diverse Population

Ethnicity	California		United States	
	2000	2010	2000	2010
White	59.5%	57.6%	74.5%	72.4%
Black	6.5%	6.2%	12.4%	12.6%
American Indian and Alaska Native	0.6%	1.0%	0.8%	0.9%
Asian	11%	13%	4.4%	4.8%
Hawaiian & Other Pacific Islander	.3%	0.4%	0.1%	0.2%
Persons reporting two or more races	1.9%	4.9%	2.2%	2.9%
Hispanic or Latino origin	32.6%	37.6%	15.1%	16.3%

Source U.S. Census Bureau: State and County QuickFacts.



## **Membership Demographics** Not Specified 38% White 48% **Other Race** 1%





# Diversity trends\*

	APA CA	APA CA	APA CA
Ethnicity	2006	2010	2011
White	84.6%	48.0%	47.9%
Hispanic/Latino	3.9%	5.1%	5.5%
Asian/Pacific Islander	7.7%	6.1%	6.0%
Black	2.6%	1.9%	1.8%
American Indian	0.2%	0.2%	0.2%
Multiracial	0.6%	0.6%	0.5%
Not specified	NA	38.1%	38.1%

Source: APA

\*Estimates only



# So, what does this mean for us as planners???

land-use .housing transportation environmental-justice workforce-development industrial-growth sustainability education recreation public-health ployment em open-space

## What do the experts say?

"...diversity enhances the knowledge bases of planning and community development, helping us find new ways of resolving difficult issues." – Leonardo Vasquez





"Communities that embrace diversity have more SUCCESS attracting "New economy" businesses than those that reject diversity" – Richard Florida



# **Diversity strengthens planning**

- Stronger plans, with community support
- Professional dedication to public service
- Commitment to social awareness & change





# **APA CA Diversity Successes**

- California Chapter efforts
  - 2005 Membership Inclusion Program



- Membership Inclusion Director appointment
- Allocated funding for strategy implementation
- 2011 6<sup>th</sup> Diversity Summit event






# **APA CA Chapter Sections**



# **APA CA Diversity Successes**

- Orange section
  - Cultural Awareness and Diversity Article Competit
- San Diego section
  - Built Environment Education Program
- Central Coast section
  - Movies in My Backyard (MiMBY)
- Northern section
  - High school ambassador program
  - "Planners of Color" social mixers
- Other sections
  - Young Planner Groups
  - High school and college outreach
  - More professional development & social opportunities









### Get Involved!

APACA Chapter Co-Membership Inclusion Directors

> David Salazar, AICP (562) 985-4131 <u>salazar@csulb.edu</u>

Connie Galambos Malloy, Commissioner (510) 717-3775 <u>connie@urbanhabitat.org</u> Northern Section Miroo Desai, AICP (510) 596-3785 mdesai@ci.emeryville.ca.us

Central Coast Section Lilly Okamura, AICP (805) 654-7758 lokamura@cityofventura.net

> Los Angeles Section Anna Vidal (818) 374-5043 Anna.Vidal@lacity.org

Orange Section William Hoose (714) 750-7275 William.Hoose@atkinsglobal.com Sacramento Valley Section Derek Wong, AICP (530) 601-2508 <u>dwong@pmcworld.com</u>

> Central Section VACANT

Inland Empire Section Nelson Miller (951)787-9222 nmiller@hogleireland.com

San Diego Section Jane Clough-Riquelme, Ph.D. (619) 699-1909 <u>jcl@sandag.org</u>



# **Envisioning the Future**

- As planners, we hold the key to vibrant, engaged multi-racial and cultural communities that nurture families, generate good jobs, housing, transportation, schools, and parks.
- The key: **inclusive** planning across California's diverse communities.